# SCPD TRAFFIC STOP REPORTING

First Half of 2019 – 6th Precinct

## Overview - Department - First Half of 2019

## **Synopsis**

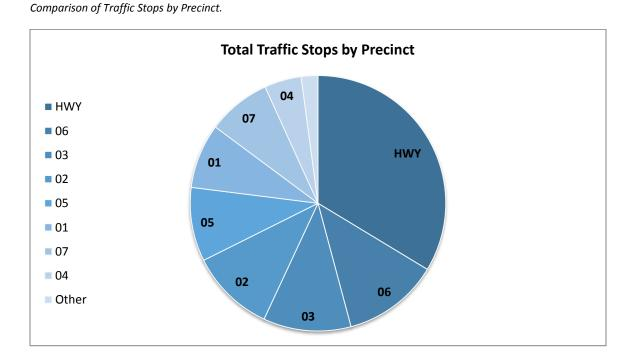
Overview of Traffic Stops conducted per Precinct and total Traffic Stops for the Department. The entirety of this report covers the first 6 full months of 2019.

**Tables** 

Counts & Percentages – Traffic Stops conducted.

	<b>Total Traffic Stops</b>				
Precinct	Stops	%			
HWY	21885	33.7%			
06	7919	12.2%			
03	7218	11.1%			
02	6955	10.7%			
05	6085	9.4%			
01	5320	8.2%			
07	5225	8.0%			
04	3040	4.7%			
Other	1376	2.1%			
SCPD	65023	100.0%			

**Figures** 



**AMR** 2019-07-11 Office of the Commissioner – Lega 2019 1st Half Report – 6th Precinct

## Overview - 6PCT - Stop Reason

## **Synopsis**

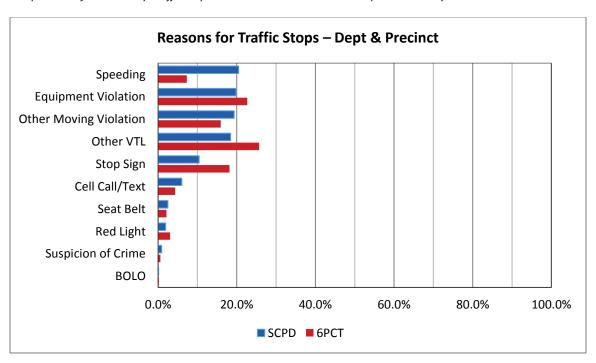
Traffic Stops broken down by category.

#### **Tables**

Counts & Percentages – Reasons why Traffic Stop was conducted. The table on the right contains the total counts of equipment violations occurring per stop, for traffic stops initiated because of equipment violations.

		Reasons	for Tra	ffic Stops				Stop	s by # o	f Equip	ment Vi	olations
Category	SCPD	%	6РСТ	%	PCT	1	2	3	4	5+	**NA	Total
Speeding	13305	20.5%	579	7.3%	01	630	198	43	25	16	696	1608
Cell Call/Text	3923	6.0%	342	4.3%	02	1036	224	22	26	13	681	2002
Red Light	1254	1.9%	242	3.1%	03	1291	251	45	17	5	963	2572
Stop Sign	6773	10.4%	1438	18.2%	04	375	60	3	3	1	253	695
Suspicion of Crime	590	0.9%	46	0.6%	05	808	189	26	12	7	604	1646
Other Moving Viol.	12568	19.3%	1262	15.9%	06	773	85	11	9	9	908	1795
Seat Belt	1630	2.5%	167	2.1%	07	514	76	6	1	0	903	1500
Other VTL	11994	18.4%	2035	25.7%	HWY	178	51	24	9	31	450	743
BOLO	83	0.1%	13	0.2%	Other	152	20	5	1	0	164	342
Equipment Viol.	12903	19.8%	1795	22.7%	SCPD	5757	1154	185	103	82	5622	12903
Total	65023	100.0%	7919	100.0%			*	* NA: a	lata not	availa	ble or inc	omplete

**Figures**Comparisons of reasons why Traffic Stops were conducted between the Department and your Precinct.



2019H1 TStop Report 6PCT AMR 2 2019-07-11

## 2019 1st Half Report – 6th Precinct

## Overview - 6PCT - Stop Disposition

## **Synopsis**

Traffic Stop dispositions broken down by category.

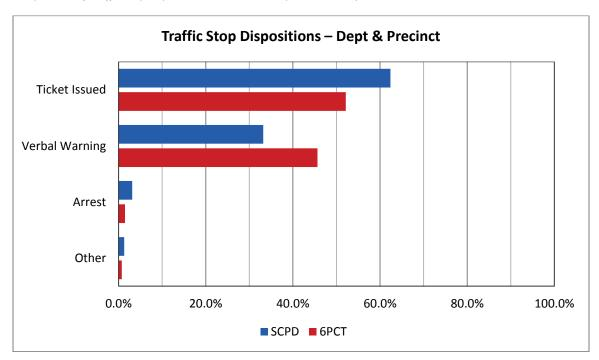
#### **Tables**

Counts & Percentages – Traffic Stop dispositions.

	Traffic Stop Dispositions				
Category	SCPD	%	6РСТ	%	
Ticket Issued	40557	62.4%	4128	52.1%	
Verbal Warning	21589	33.2%	3615	45.6%	
Arrest	2035	3.1%	117	1.5%	
Other	842	1.3%	59	0.7%	
Total	65023	100.0%	7919	100.0%	

## **Figures**

Comparisons of Traffic Stop dispositions between the Department and your Precinct.

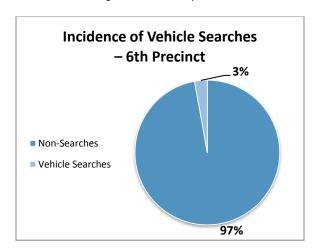


**AMR** 2019-07-11 Office of the Commissioner – Legal 2019 1st Half Report – 6th Precinct

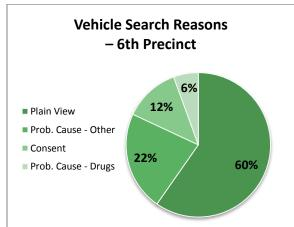
## Overview - 6PCT - Vehicle Searches

**Tables & Figures** 

Counts & Percentages – Reasons why Vehicle Searches were conducted and their outcomes.



	Incidence of Vehicle Searches					
Category	SCPD	%	6РСТ	%		
Vehicle Searches	1842	2.8%	72	0.9%		
Non-Searches	63181	97.2%	7847	99.1%		
Total Stops	65023	100.0%	7919	100.0%		



	Vehicle Search Reasons				
Category	SCPD	%	6РСТ	%	
Consent	174	9.4%	9	12.5%	
Plain View	1249	67.8%	43	59.7%	
Prob. Cause - Drugs	187	10.2%	4	5.6%	
Prob. Cause - Other	232	12.6%	16	22.2%	
Total	1842	100.0%	72	100.0%	

Veh	icle Search Out 6th Precinct	
		3%
	8%	
■ Nothing		
■ Drugs		
■ Other	32%	) 57%
■ Weapon		57/6

	Vehicle Search Outcomes					
Category	SCPD	%	6PCT	%		
Nothing	837	45.4%	41	56.9%		
Weapon	23	1.2%	2	2.8%		
Drugs	935	50.8%	23	31.9%		
Other	47	2.6%	6	8.3%		
Total	1842	100.0%	72	100.0%		

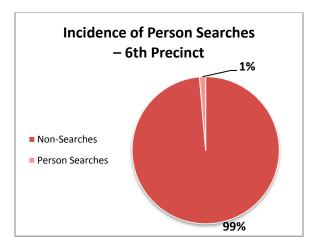
2019H1 TStop Report 6PCT AMR 2019-07-11

Office of the Commissioner – Legal 2019 1st Half Report – 6th Precinct

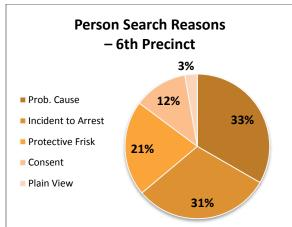
## Overview - 6PCT - Person Searches

**Tables & Figures** 

Counts & Percentages – Reasons why Person Searches were conducted and their outcomes.



	Incidence of Person Searches				
Category	SCPD	%	6РСТ	%	
Person Searches	2094	3.2%	108	1.4%	
Non-Searches	62929	96.8%	7811	98.6%	
Total Stops	65023	100.0%	7919	100.0%	



	Person Search Reasons				
Category	SCPD	%	6РСТ	%	
Consent	153	7.3%	13	12.0%	
Plain View	115	5.5%	3	2.8%	
Prob. Cause	766	36.6%	36	33.3%	
Protective Frisk	416	19.9%	23	21.3%	
Incident to Arrest	644	30.8%	33	30.6%	
Total	2094	100.0%	108	100.0%	

Perso	on Search Outcomes
	<ul><li>6th Precinct</li></ul>
	4%_3% <sup>1%</sup>
■ Nothing	
Contraband	19%
Other	
Weapon	
Multiple	73%

	Person Search Outcomes					
Category	SCPD	%	6РСТ	%		
Nothing	1458	69.6%	79	73.1%		
Weapon	20	1.0%	3	2.8%		
Contraband	547	26.1%	21	19.4%		
Other	63	3.0%	4	3.7%		
Multiple	6	0.3%	1	0.9%		
Total	2094	100.0%	108	100.0%		

AMR 2019-07-11